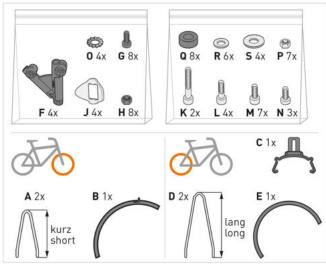
MANUAL > BLUEMELS > U-STAY ESC V-ADAPTER

EN . Scope of delivery

EN . Tools



0

SW 8

click

O3 EN Place the damping rubbers (J) on the clips in the wheel guard (B) and audibly engage the struts (A). Please note. The marking (TOP↑)

direction of the handlebar.

в

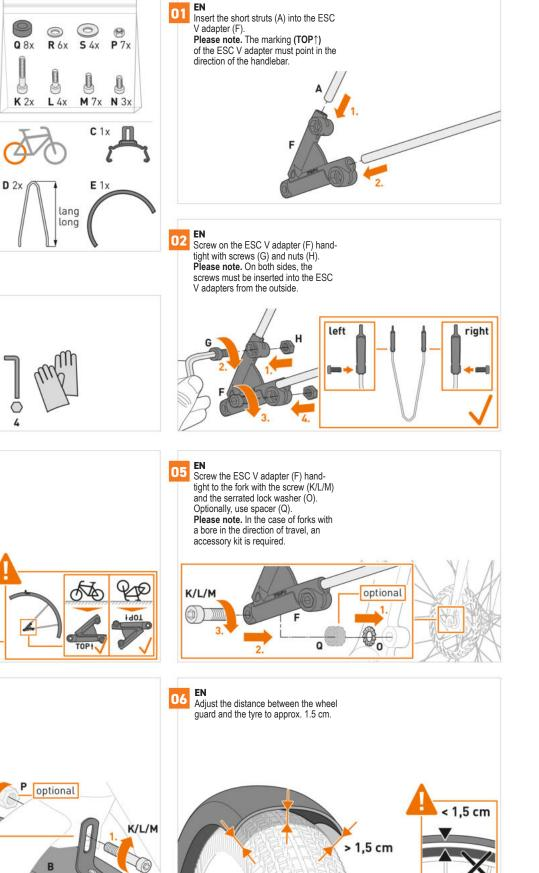
of the ESC V adapter must point in the

EN Screw the bracket of the wheel guard

(B) hand-tight to the bicycle fork with the screw (K/L/M). Optionally, use nut (P).

04

EN . Front wheel mounting



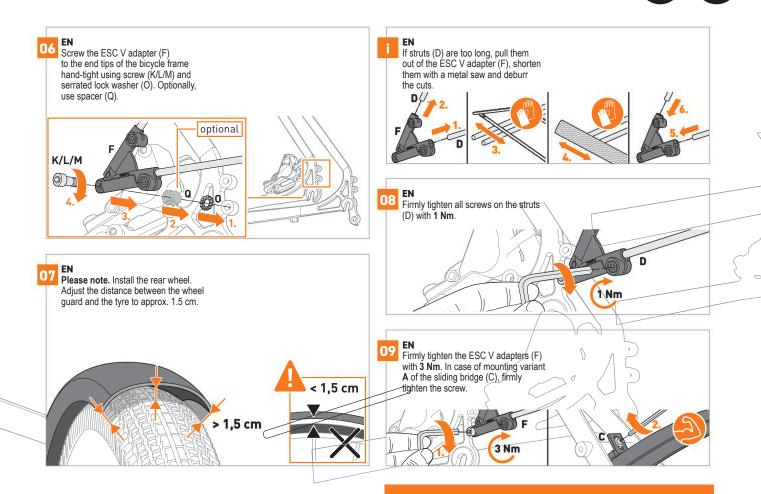








MANUAL > BLUEMELS > U-STAY ESC V-ADAPTER



EN. Safety instructions

Warning levels.

to injuries or damage to property!



Caution! Indicates hazards that can lead to injuries

Safety instructions.

- Injury hazard. The product contains small parts that could be swallowed. Keep the product or individual components away from children.

- Always mount SKS-BLUEMELS wheel guards using the mounting material supplied. Injury hazard. Make sure there is sufficient foot space
- between the wheel guard and the pedal.
- When mounted correctly, the ESC safety system guarantees the free movement of the wheels. During assembly, it is of the utmost importance to make sure that the ESC adapters are properly aligned. Incorrect alignment may prevent the ESC safety system from being triggered.
- After the ESC safety system has been triggered or the ESC adapters have been damaged, replace the entire product.
- Regularly check and retighten all screw connections.

Intended use.

Use only for the intended use as a wheel guard. Any other use and/or structural alteration is considered to be not in accordance with the intended use and results in the expiry of the legal and contractual warranty for material defects

Disposal.



Dispose of packaging material in accordance with the applicable national and regional regulations. When disposing of the product, follow the national and regional disposal regulations.

